

Anti-C7orf50 Antibody (R4C32)

Summary

Catalog No. RHP01001

Clone ID R4C32

Host species Mouse

Tested applications IHC: 1:500-1:1000, IP: 1:100-1:200, WB: 1:500-1:1000

Species reactivity Human

Form Liquid

Storage buffer 0.01M PBS, pH 7.4, 0.05% Sodium Azide.

Concentration 1 mg/ml

Purity >95% as determined by SDS-PAGE.

Clonality Monoclonal

Isotype IgG2b

Applications IHC, IP, WB

Target C7orf50, Uncharacterized protein C7orf50

Purification Protein A/G purified from cell culture supernatant.

Endotoxin level Please contact with the lab for this information.

Accession Q9BRJ6

Use a manual defrost freezer and avoid repeated freeze-thaw cycles.

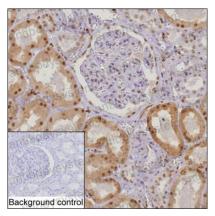
Stability and Storage Store at 4°C short term (1-2 weeks). Store at -20°C 12 months. Store at -

80°C long term.

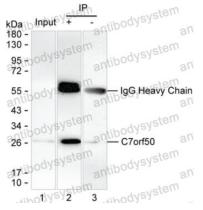
Note For research use only.



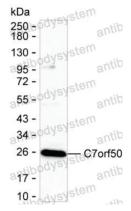
Data Image



Immunohistochemical



Immunoprecipitation



Western blot

IHC-P analysis of kidney tissue by C7orf50 antibody (RHP01001). IHC-P was performed using sections of the formalin-fixed paraffin-embedded kidney tissue; Result: Cells in tubules and cells in glomeruli are positively stained at the nuclei.

Lane 1: MCF7 lysate; Lane 2: C7orf50 immunoprecipitated from MCF7 lysate by RHP01001;Lane 3: The same as Lane 2 but use IgG isotype control antibody;Result: RHP01001 can immunoprecipitate C7orf50;

Western blot analysis using C7orf50 mouse mAb against MCF7 lysate