

Anti-NELFA Antibody (R4C25)

Summary

Catalog No. RHP00401

Clone ID R4C25

Host species Mouse

Tested applications ELISA: 1:10000, FCM: 1:200-1:400, IF: 1:200-1:1000, IHC: 1:200-1:1000, WB:

1:500-1:2000

Species reactivity Human, Rat

Form Liquid

Storage buffer 0.01M PBS, pH 7.4, 0.05% Sodium Azide.

Concentration 1 mg/ml

Purity >95% as determined by SDS-PAGE.

Clonality Monoclonal

Isotype IgG2b

Applications ELISA, FCM, IF, IHC, WB

Target Negative elongation factor A, Wolf-Hirschhorn syndrome candidate 2

protein, NELFA, NELF-A, WHSC2

Purification Protein A/G purified from cell culture supernatant.

Endotoxin level Please contact with the lab for this information.

Accession Q9H3P2



Recombinant Proteins & Antibodies

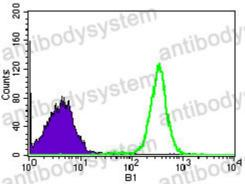
Use a manual defrost freezer and avoid repeated freeze-thaw cycles.

Stability and Storage Store at 4°C short term (1-2 weeks). Store at -20°C 12 months. Store at -

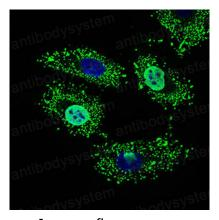
80°C long term.

Note For research use only.

Data Image



Flow Cytometry

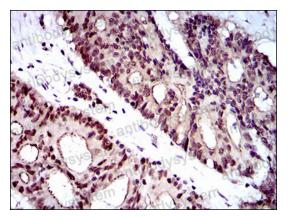


Immunofluorescence

Fow cytometric analysis of HEK293 cells using WHSC2 mouse mAb (green) and negative contro(purple).

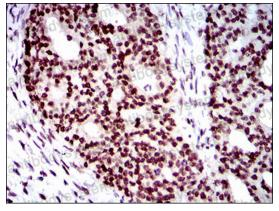
Immunofluorescence analysis of Hela calls using WHSC2 mouse mAb (green). Blue: DAA05 fuorescentDNA dye.

Recombinant Proteins & Antibodies



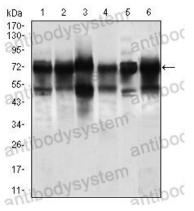
Immunohistochemical

Immunohistochemical analysis of oaraffnembedded colon cancer tissues using WHSC2 mouse mAb with DAB staining



Immunohistochemical

Immunohistochemical analysis of paraffnembedded ovarian cancer tissues using WHSC2 mouse mAb with DAB staining



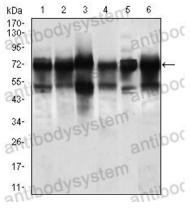
Western blot

Western blot analysis usingwsC2 mouse mAb against Jurkat(1), HeLa (2), HEK293 (3), 4549 (51SPC-A-1 (6) cell lysate, and Rat brain4) fissue lysate.





Recombinant Proteins & Antibodies



Western blot

Western blot analysis usingwsC2 mouse mAb against Jurkat(1), HeLa (2), HEK293 (3), 4549 (51SPC-A-1 (6) cell lysate, and Rat brain4) fissue lysate.