

## Anti-RTN3 Antibody (R2W19)

## **Summary**

Catalog No. RHB56401

Clone ID R2W19

Host species Mouse

Tested applications IHC: 1:200-1:1000

Species reactivity Human

Form Liquid

Storage buffer 0.01M PBS, pH 7.4, 0.05% Sodium Azide.

Concentration 1 mg/ml

Purity >95% as determined by SDS-PAGE.

**Clonality** Monoclonal

Isotype IgG2a

**Applications** IHC

Neuroendocrine-specific protein-like II, ASYIP, NSP-like protein II, NSPL2,

Target NSP-like protein 2, NSPLII, RTN3, Neuroendocrine-specific protein-like 2,

Reticulon-3, Homolog of ASY protein, HAP

**Purification** Protein A/G purified from cell culture supernatant.

Endotoxin level Please contact with the lab for this information.

Accession 095197





## Recombinant Proteins & Antibodies

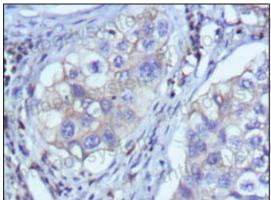
Use a manual defrost freezer and avoid repeated freeze-thaw cycles.

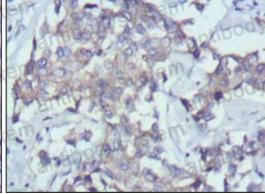
**Stability and Storage** Store at 4°C short term (1-2 weeks). Store at -20°C 12 months. Store at -

80°C long term.

Note For research use only.

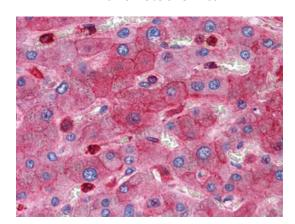
## Data Image





**Immunohistochemical** analysis of paraffinembedded human lung cancer (left) and breast cancer (right) using RTN3 mouse mAb with DAB staining.

**Immunohistochemical** 



Immunohistochemical

**Immunohistochemical** analysis of paraffinembedded human Liver tissues using RTN3 mouse mAb