

Anti-TNS4 Antibody (R2P76)

Summary

Catalog No. RHN65202

Clone ID R2P76

Host species Rabbit

Tested applications WB: 1:1000-1:2000

Species reactivity Human, Mouse, Rat

Form Liquid

Storage buffer 0.01M PBS, pH 7.4, 0.05% BSA, 50% Glycerol, 0.05% Sodium azide.

Concentration 1 mg/ml

Purity >95% by SDS-PAGE.

Clonality Monoclonal

Isotype IqG

Applications WB

Target CTEN, TNS4, C-terminal tensin-like protein, Tensin-4

Purification Protein A/G purified from cell culture supernatant.

Endotoxin level Please contact with the lab for this information.

Accession Q8IZW8

Use a manual defrost freezer and avoid repeated freeze thaw cycles. Store

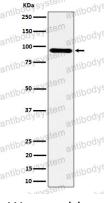
Stability and Storage at 4 °C for frequent use. Store at -20 °C for twelve months from the date

of receipt.

Note For research use only.




Data Image



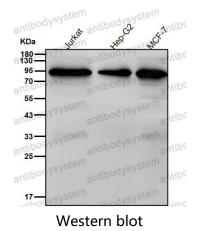
Western blot analysis of TNS4 expression in HepG2 cell lysate.

Western blot



All lanes use the Antibody at 1:1K dilution for 1 hour at room temperature.

Western blot



All lanes use the Antibody at 1:1K dilution for 1 hour at room temperature.

