

Anti-SMURF2 Antibody (R2K23)

Summary

Catalog No. RHJ58604

Clone ID R2K23

Host species Rabbit

Tested applications WB: 1:1000-1:2000

Species reactivity Human, Mouse, Rat

Form Liquid

Storage buffer 0.01M PBS, pH 7.4, 0.05% BSA, 50% Glycerol, 0.05% Sodium azide.

Concentration 1 mg/ml

Purity >95% by SDS-PAGE.

Clonality Monoclonal

Isotype IgG

Applications WB

SMAD ubiquitination regulatory factor 2, hSMURF2, HECT-type E3

Target ubiquitin transferase SMURF2, SMAD-specific E3 ubiquitin-

protein ligase 2, E3 ubiquitin-protein ligase SMURF2

Purification Protein A/G purified from cell culture supernatant.

Endotoxin level Please contact with the lab for this information.

Accession Q9HAU4



Recombinant Proteins & Antibodies

Use a manual defrost freezer and avoid repeated freeze thaw cycles. Store


at 4 °C for frequent use. Store at -20 °C for twelve months from the date

of receipt.

Note For research use only.


Data Image

Stability and Storage



Western blot

All lanes use the Antibody at 1:2K dilution for 1 hour at room temperature.

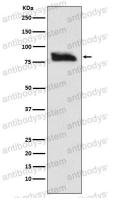


All lanes use the Antibody at 1:2K dilution for 1 hour at room temperature.



order@antibodysystem.com

Recombinant Proteins & Antibodies



Western blot

Western blot analysis of SMURF 2 expression in SH-SY-5Y cell lysate.