

Anti-SMAD2 Antibody (R2G64)

Summary

Catalog No. RHH20004

Clone ID R2G64

Host species Rabbit

Tested applications FCM: 1:20-1:100, IF: 1:50-1:200, IHC: 1:100-1:200, IP: 1:20-1:50, WB: 1:1000-

1:2000

Species reactivity Human, Rat

Form Liquid

Storage buffer 0.01M PBS, pH 7.4, 0.05% BSA, 50% Glycerol, 0.05% Sodium azide.

Concentration 1 mg/ml

Purity >95% by SDS-PAGE.

Clonality Monoclonal

Isotype IqG

Applications FCM, IF, IHC, IP, WB

Mothers against decapentaplegic homolog 2, SMAD 2, SMAD2, JV18-1,

Target Mad-related protein 2, hMAD-2, MADR2, Mothers against DPP homolog

2, SMAD family member 2, MADH2, Smad2, hSMAD2, MAD homolog 2

Purification Protein A/G purified from cell culture supernatant.

Endotoxin level Please contact with the lab for this information.

Accession Q15796



Recombinant Proteins & Antibodies

Use a manual defrost freezer and avoid repeated freeze thaw cycles. Store

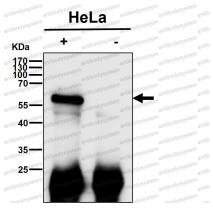
at 4 °C for frequent use. Store at -20 °C for twelve months from the date

of receipt.

Note For research use only.


Data Image

Stability and Storage



Immunoprecipitate (IP) analysis using the Antibody at 1:50 dilution. (wb at 1:3K dilution)

Immunoprecipitation




hour at room temperature.

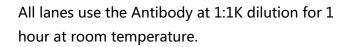
All lanes use the Antibody at 1:2K dilution for 1

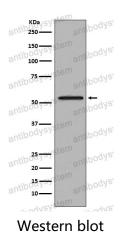


Recombinant Proteins & Antibodies



Western blot





Western blot analysis of Smad2 expression in Jurkat cell lysate.