

Anti-LUM/Lumican Antibody (R1Y45)

Summary

Catalog No. RHE89704

Clone ID R1Y45

Host species Rabbit

Tested applications IF: 1:50-1:200, IHC: 1:50-1:100, WB: 1:500-1:1000

Species reactivity Human, Mouse, Rat

Form Liquid

Storage buffer 0.01M PBS, pH 7.4, 0.05% BSA, 50% Glycerol, 0.05% Sodium azide.

Concentration 1 mg/ml

Purity >95% by SDS-PAGE.

Clonality Monoclonal

Isotype IqG

Applications IF, IHC, WB

Target Keratan sulfate proteoglycan lumican, Lumican, SLRR2D, LDC, LUM, KSPG

lumican

Purification Protein A/G purified from cell culture supernatant.

Endotoxin level Please contact with the lab for this information.

Accession P51884

Use a manual defrost freezer and avoid repeated freeze thaw cycles. Store

Stability and Storage at 4 °C for frequent use. Store at -20 °C for twelve months from the date

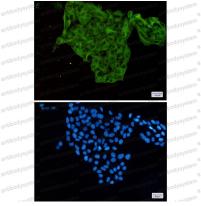
of receipt.



Note

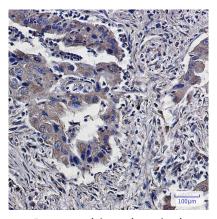
For research use only.

Data Image



Immunofluorescence

Immunocytochemistry analysis of Lumican(green) in Hela using Lumican antibody, and DAPI(blue)

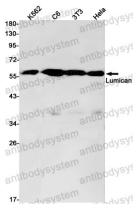


Immunohistochemical

Immunohistochemistry analysis of paraffinembedded Human lung cancer using Lumican antibody. High-pressure and temperature Sodium Citrate pH 6.0 was used for antigen retrieval.



Recombinant Proteins & Antibodies



Western blot

Western blot analysis of Lumican in K562, C6, 3T3, Hela lysates using Lumican antibody.