

Anti-LYPLA1 Antibody (R1F59)

Summary

Catalog No. RHB26501

Clone ID R1F59

Host species Rabbit

Tested applications FCM: 1:20-1:100, IF: 1:50-1:200, WB: 1:1000-1:2000

Species reactivity Human, Mouse, Rat

Form Liquid

Storage buffer 0.01M PBS, pH 7.4, 0.05% BSA, 50% Glycerol, 0.05% Sodium azide.

Concentration 1 mg/ml

Purity >95% by SDS-PAGE.

Clonality Monoclonal

Isotype IqG

Applications FCM, IF, WB

Target APT1, LYPLA1, LPL-I, Lysophospholipase I, LysoPLA I, LPL1, hAPT1, Acyl-

protein thioesterase 1, APT-1, Lysophospholipase 1

Purification Protein A/G purified from cell culture supernatant.

Endotoxin level Please contact with the lab for this information.

Accession 075608

Use a manual defrost freezer and avoid repeated freeze thaw cycles. Store

Stability and Storage at 4 °C for frequent use. Store at -20 °C for twelve months from the date

of receipt.

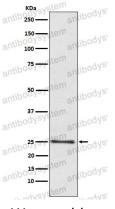


Recombinant Proteins & Antibodies

Note


For research use only.

Data Image




Western blot analysis of Lysophospholipase 1 expression in Human fetal liver lysate.





All lanes use the Antibody at 1:1K dilution for 1 hour at room temperature.

Recombinant Proteins & Antibodies



All lanes use the Antibody at 1:1K dilution for 1 hour at room temperature.